

Helpline (freephone) 0808 808 5555

information@lymphoma-action.org.uk www.lymphoma-action.org.uk

Hodgkin lymphoma

This information gives you an overview of Hodgkin lymphoma. We have separate information pages with more detailed information on the two main types of Hodgkin lymphoma: classical Hodgkin lymphoma and nodular lymphocyte-predominant Hodgkin lymphoma (NLPHL).

Onthispage

What is Hodgkin lymphoma?

Who gets Hodgkin lymphoma?

Types of Hodgkin lymphoma

How common is each type of Hodgkin lymphoma?

We have separate information about the topics in **bold font**. Please get in touch if you'd like to request copies or if you would like further information about any aspect of lymphoma. Phone 0808 808 5555 or email **information@lymphoma-action.org.uk**.

What is Hodgkin lymphoma?

Lymphoma is a type of blood cancer that develops when white blood cells called **lymphocytes** grow out of control. Lymphocytes are part of your **immune system**. They travel around your body in your **lymphatic system**, helping you fight infections.

Lymphomas can be grouped into Hodgkin lymphomas or **non-Hodgkin lymphomas**, depending on what the lymphoma cells look like when doctors examine them under a microscope.

- Hodgkin lymphoma contains abnormal cells called Reed-Sternberg cells. It is named after Dr Thomas Hodgkin, who was the first person to describe it in 1832.
- **Non-Hodgkin lymphoma** is any type of lymphoma that is not Hodgkin lymphoma.

We have separate information on possible causes and symptoms of lymphoma.

We also have an **animation about Hodgkin and high-grade non-Hodgkin lymphoma** that you might find helpful. It is designed to help parents and carers who have lymphoma talk to their children about it.

Who gets Hodgkin lymphoma?

Hodgkin lymphoma is rare. Around 2,100 people are diagnosed with it each year in the UK – roughly six people every day.

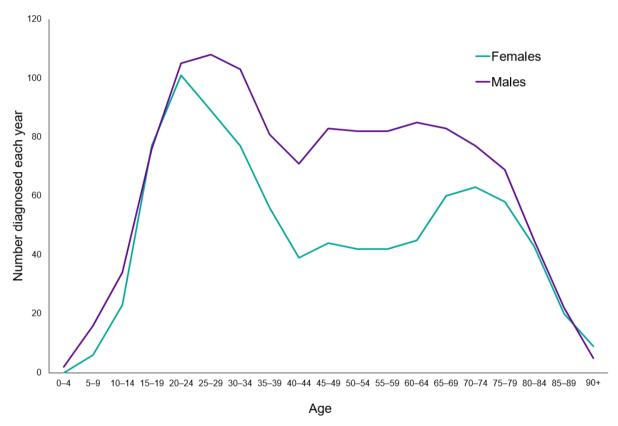


Figure: Diagnosis of Hodgkin lymphoma by age

Hodgkin lymphoma can occur at any age, although most people diagnosed are between the ages of 15 and 34, or over 60. We have separate information on lymphoma in children (aged 0 to 15) and lymphoma in young people (aged 16 to 24).

Hodgkin lymphoma affects slightly more males than females. It can develop in people of any ethnic background.

If you are worried that you might have lymphoma, or have any concerns about your health, contact your GP.

Types of Hodgkin lymphoma

There are two main types of Hodgkin lymphoma, based on how they look under a microscope. We have separate information pages on these:

- Classical Hodgkin lymphoma
- Nodular lymphocyte-predominant Hodgkin lymphoma (NLPHL)

Classical Hodgkin lymphoma contains cells called Reed–Sternberg cells. They look a bit like owl-eyes under a microscope.

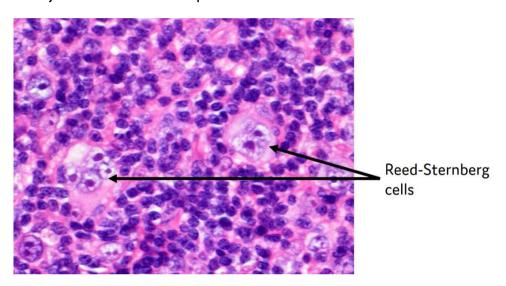


Figure: Reed-Sternberg cells under a microscope. Picture courtesy of Professor Peter Johnson, Professor of Medical Oncology, University of Southampton

There are four subtypes of classical Hodgkin lymphoma:

- nodular sclerosis classical Hodgkin lymphoma
- mixed cellularity classical Hodgkin lymphoma
- lymphocyte-rich classical Hodgkin lymphoma
- lymphocyte-depleted classical Hodgkin lymphoma.

Nodular lymphocyte-predominant Hodgkin lymphoma (NLPHL) contains a variant of Reed–Sternberg cells called lymphocyte-predominant (LP) cells. They are sometimes called 'popcorn cells' because they look a bit like pieces of popcorn under a microscope.

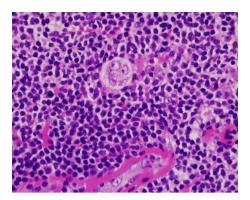


Figure: Popcorn cells under a microscope. Picture courtesy of Dr Meg Ashton-Key, Consultant in Cellular Pathology, University of Southampton

We cover all types of Hodgkin lymphoma in our book on Hodgkin lymphoma.

How common is each type of Hodgkin lymphoma?

Most people have classical Hodgkin lymphoma. Nodular lymphocyte-predominant Hodgkin lymphoma (NLPHL) is rare.

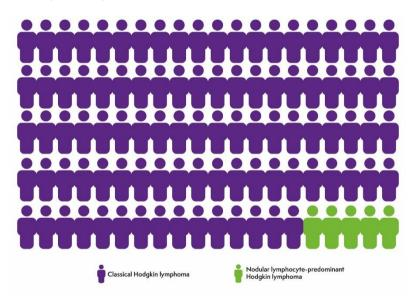


Figure: How common the two types of Hodgkin lymphoma are (all age groups)

Nodular sclerosis classical Hodgkin lymphoma is more common in young adults. Mixed cellularity classical Hodgkin lymphoma is more common in older adults.

All the different subtypes of **classical Hodgkin lymphoma** are treated the same way. **NLPHL** behaves differently and needs different treatment. Classical Hodgkin lymphoma and NLPHL usually respond very well to treatment. They are unlikely to come back after successful treatment.

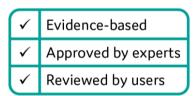
Acknowledgements

- With thanks to Dr Graham Collins, Consultant Haematologist and Lymphoma Lead, Oxford University Hospitals NHS Foundation Trust for reviewing this information.
- We would like to thank the members of our Reader Panel who gave their time to review this information.

References

The full list of references for this page is available on our website. Alternatively, email **publications@lymphoma-action.org.uk** or call 01296 619409 if you would like a copy.

Content last reviewed: April 2022 Next planned review: April 2025 LYMweboo16TypesHL2022v4



© Lymphoma Action

Tell us what you think and help us to improve our resources for people affected by lymphoma. If you have any feedback, please visit lymphoma-action.org.uk/Feedback or email publications@lymphoma-action.org.uk.

All our information is available without charge. If you have found it useful and would like to make a donation to support our work you can do so on our website lymphoma-action.org.uk/Donate. Our information could not be produced without support from people like you. Thank you.

Disclaimer

We make every effort to make sure that the information we provide is accurate at time of publication, but medical research is constantly changing. Our information is not a substitute for individual medical advice from a trained clinician. If you are concerned about your health, consult your doctor.

Lymphoma Action cannot accept liability for any loss or damage resulting from any inaccuracy in this information or third party information we refer to, including that on third party websites.